

CPL Accessibility Guide

This guide will show you how to make cpl.org.au accessible.



Step 1

There is a purple person **icon** at the bottom right hand side of the screen.



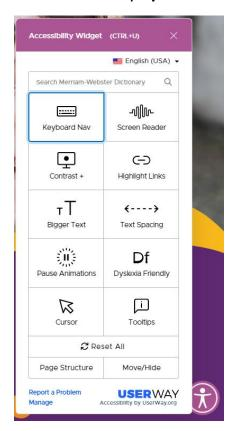
Click the icon, or press CTRL+U.

Step 2





The accessibility options will pop up.





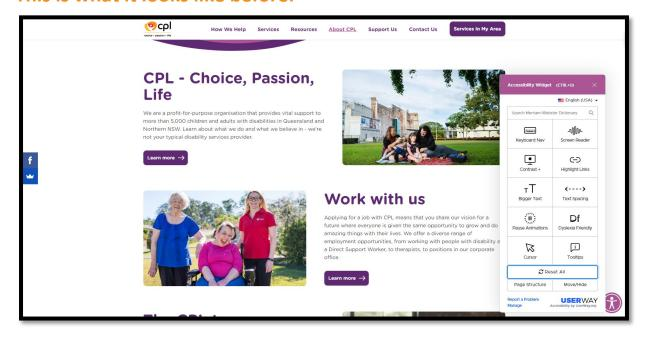
Choose the options that you'd like to apply.



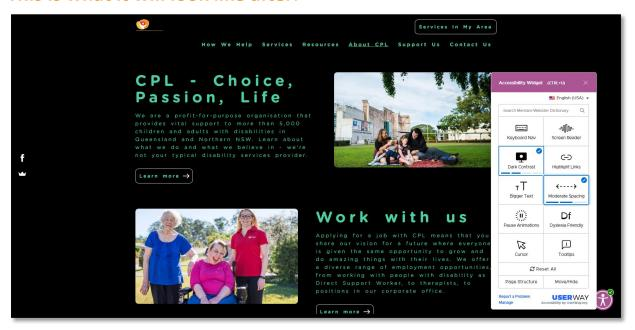
You do this by **clicking** on them.



This is what it looks like before:



This is what it will look like after:





Step 4:



Click to go through the options that are right for you.



Click to reset all to remove all the features.



This is with the accessibility options on



This is with the accessibility features off

